

INVESTMENT IN GMR AIRPORTS

GROUPE ADP BECOMES THE FIRST GLOBAL AIRPORT NETWORK



Acquisition by Groupe ADP of a 49% stake in GMR Airports

- Total Group ADP investment of INR 107.8bn⁽¹⁾ (c. €1,360m)
- EV/EBITDA (2) in the low average of previous comparable transactions
- ◆ Conclusion of an industrial strategic partnership



Platforms of development: A huge development firepower through three platforms of development

Coherent with the strategy presented at the investor day

"One Group" organization: A combination of expertise to extract more value and create synergies

⁽³⁾ Total traffic @100% (without Schiphol) of each platforms of Groupe ADP network – civil year 2019 for TAV Airports and Groupe ADP and fiscal year 2019 for GMR Airports. Groupe ADP's traffic (154 MPAX) does not include TAV Airports and Zagreb traffic and includes @ 100% traffic of Paris Aéroport, Zagreb, Jeddah-Hajj, Amman, Maurice, Conakry, Santiago de Chile, Madagascar



⁽¹⁾ EUR/INR Exchange rate: 79.35

⁽²⁾ EV/EBITDA: Enterprise value / Earnings Before Interest, Tax, Depreciation, and Amortization

GMR AIRPORTS, A WORLD-CLASS AIRPORT GROUP



A world-class airport asset

A portfolio of **7 airports in 3 countries** (India, Philippines, Greece) and GADL (engineering branch):

- 3 operational assets (Delhi, Hyderabad, Cebu airports): 102mPax in FY 2019(1)
- 2 highest bidders (Nagpur, Bhogapuram) and 2 assets under development (Goa, Heraklion): 22mPax (2) in FY 2019(1)

Passenger traffic CAGR 2008-2018: +14.6%(3)

248 routes(3)

Two main controlled assets in India with strong growth perspectives

Delhi International Airport

69mPax in FY2019(1) +5% vs. FY2018⁽¹⁾

passenger traffic CAGR 2011-2019 +11%

Long concession period: 30 years (starting 2006)+30 years extension option

Hyderabad airport

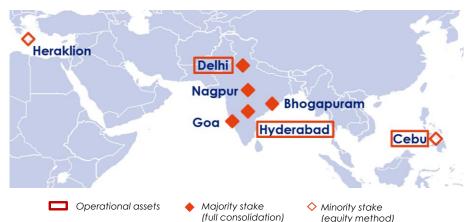
21mPax in FY2019(1) +17% vs. FY2018(1)

passenger traffic

CAGR 2011-2019 +14%

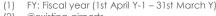
Long concession period: 30 (starting 2008)+30 years extension option

GMR Airports assets



GMR Airports key figures⁽⁴⁾

(In €m)	FY18 ⁽¹⁾	FY19 ⁽¹⁾	FY2020E(1)
Traffic ⁽⁵⁾	94mPax	102mPax	105mPax
Traffic growth	+14.9%	+8.4%	с. +3%
Gross revenue ⁽⁶⁾	685	715	c. 773
EBITDA ⁽⁶⁾	241	205	282
EBITDA margin	35.2%	28.2%	36.5%



@existing airports

Including non operational assets

Source: GMR Investor Presentations Q4FY19 & FY2018: https://investor.gmrgroup.in/investor-presentations

The GMR Airports traffic figures include the figures for New Delhi, Hyderabad and Cebu airports EUR/INR exchange rate for 2018: 80.93, 2019: 75.42 and 2020E: 79.35

A STRATEGIC DEAL AND A STRONG INDUSTRIAL PARTNERSHIP

A two step acquisition structure

- ◆ Acquisition by Groupe ADP of a 49% stake in GMR Airports
 - 1st closing for 24.99% stake in the coming days
 - 2nd closing for the remaining 24.01% after obtaining customary regulatory approval by H1 2020

Transaction terms

- ◆ GMR Airports pre-money valuation of INR 210.0bn (€2,647m) (1)
- Total Group ADP investment of INR 107.8bn (2) (c. €1,360m) including INR 10bn (c. €126m) primary injection
- ◆ EV/EBITDA ⁽³⁾ in the low average of previous comparable transactions
- ◆ IRR in Indian roupies higher than 10% (low teen)
- Strong ADP governance rights including equal Board representation with GMR
- Right to appoint key senior executives both at GMR Airports and airport companies
- Conclusion of an industrial strategic partnership on business development, retail, IT, hospitality, innovation and engineering

Impacts for Groupe ADP

- Financing by existing cash and potential financing
- Consolidation under equity method
- Strong improvement of Group's ROCE⁽⁴⁾ on the mid & long term
- ◆ Confirmation of the pay out ratio policy of Groupe ADP of 60% of NRAG⁽⁵⁾
- ◆ EPS impact
 - Broadly neutral EPS impact during the next 5 years (transition phase)
 - Strongly accretive after 2025



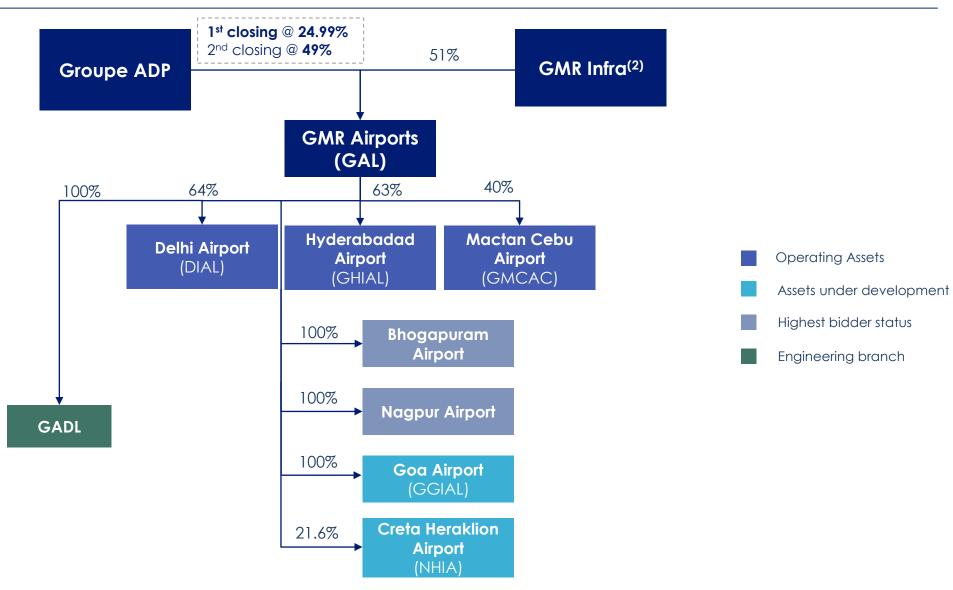
(2) Subject to earn-outs of linked to the achievement of certain agreed milestones and performance metrics over next ~5 years, with limited potential dilution of Groupe ADP stake and no-cash out impact

EV/EBITDA: Enterprise value / Earnings Before Interest, Tax, Depreciation, and Amortization

(4) ROCE: Return On Capital Employed

5) Net result attributable to the Group

CONTEMPLATED POST TRANSACTION SHAREHOLDING STRUCTURE(1)



⁽¹⁾ Subject to earn-outs of linked to the achievement of certain agreed milestones and performance metrics over next ~5 years, with limited potential dilution of Groupe ADP stake

GROUPE ADP

INDIA: A STRONG AERONAUTIC GROWTH POTENTIAL

India: 5th economy in 2018 expected 4th in 2025(1)

Expected Indian population growth by 2040: + 16.6%⁽³⁾

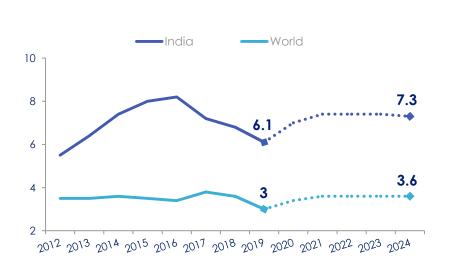
An **upper-middle class** representing more than **50%** of Indian households in **10 years**⁽⁴⁾(vs. 25% today)

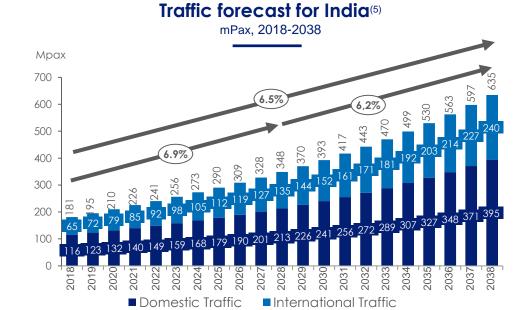
Indian traffic: expected traffic growth in India 2018-2038: +6.5%, of which +6.7% of international traffic growth (5)

India aviation market ranking is 6th in 2018 and expected to be 3rd in 2038 (5)

Low penetration of flying (0.07 trips per capita vs. 0.3 in China)⁽¹⁾

Real GDP growth forecast⁽⁶⁾







(2) Source: https://www.iata.org/pressroom/pr/Documents/2018-10-24-02-fr.pdf

Source: IATA

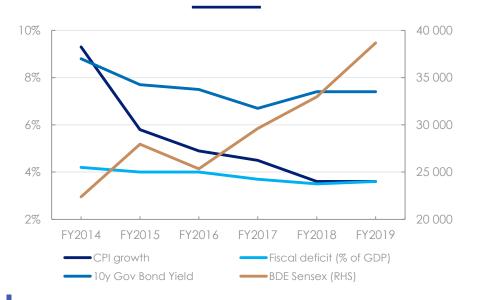
6) Source: IMF-https://www.imf.org/external/datamapper/NGDP_RPCH@WEO/IND

³⁾ Source: United Nations Departement of Economic and Social Affairs - https://population.un.org/wpp/Publications/Files/WPP2019_Volume-I_Comprehensive-Tables.pdf

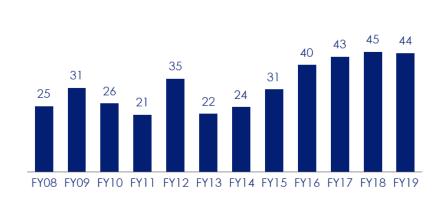
⁴⁾ World Economic Forum, Future of Consumption in Fast-Growth Consumer Markets, Low income < \$4,000; Lower-mid \$4,000-8,500; Upper-mid \$8,500-40,000; High income > \$40,0000 basis income per households in real terms. Projections with annual GDP growth assumed at 7.5%

INDIA: A DYNAMIC ECONOMIC ENVIRONMENT

Macroeconomic indices well oriented on the medium term



FDI equity investments into India (\$bn)(1)



India has become the largest recipient of FDI inflows, aggregating FDI inflows of \$44bn in FY2019

A growth at a faster pace in India than in China (+5% vs. +7% 2014-2018 CAGR respectively)

Improvement in India's ranking position by 14 places to 63rd among 190 countries in the World Bank's Ease of Doing Business rankings to attract further investments. India rated as investment grade

Further boost of the investor sentiment to be expected linked to the **recent announcement to cut corporate** tax rate and cancel dividend distribution tax



GMR AIRPORTS: STRONG POTENTIAL TO CATCH FUTURE GROWTH

Growth drivers for current assets

Capacity: No constraint of capacity for future additional traffic. DIAL to expand to 119mPax from 66mPax, becoming one of the largest airport in the world. Hyderabad can expand up to 90mPax

Regulation: Highly visible cash flows through **defined tariff setting**; with an assured regulated return (for India)

Retail: various commercial Jvs, F&B, car parks, duty free, **Significant potential to growth** in DF and F&B (DF SPP of \$10.3/pax in Delhi vs. \$25/pax at Dubai/Bangkok)⁽²⁾

Real Estate: High quality, multiple contiguous land parcels spanning **2,985** acres⁽²⁾⁽³⁾. 1730 acres land available of which 230 acres in Delhi **located close to the heart of economic activity** and 1500 acres in Hyberabad. C. 230 acres are already developed

Growth drivers for assets under development

Diversification and development:

- accessing a new base for development and innovation
- accessing a booming South Asian airport market

Future airports privatizations in India: many dozens of opportunities in the next 10 years



) Source IATA

(2) Source: GMR Business Overview Q2FY20

THE FIRST GLOBAL AIRPORT NETWORK

A global airport network

Platforms of development: A huge development firepower through three platforms of development "One Group" organization: A combination of expertise to extract more value and create synergies



A strong industrial partnership

Expertise: Becoming the first global airport operators group combining skills in operations, engeeniering, IT...

Hospitality: Achieving standardized and highest level of passenger experience and quality of service

Industrial strategic partnership: Market access for service companies, route development, enhance expertise in operations, capex management, retail and passenger experience, IT/Innovation, engineering



⁽¹⁾ Total traffic @100% (without Schiphol) of each platforms of Groupe ADP network – civil year 2019 for TAV Airports and Groupe ADP and fiscal year 2019 for GMR Airports. Groupe ADP's traffic (154 MPAX) does not include TAV Airports and Zagreb traffic and includes @ 100% traffic of Paris Aéroport, Jeddah-Hajj, Amman, Maurice, Conakry, Santiago de Chile, Madagascar

A NEW STEP IN OUR INTERNATIONAL DEVELOPMENT STRAGEGY THROUGH SELECTED CLUSTERS

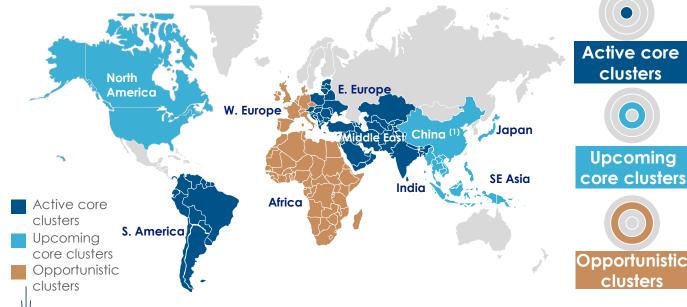


GROUPE ADP

ASQ rate higher than 4/5 for all international airports in 2025



Contribution of international activities 35% to 40% to the Group EBIT in 2025



Active core clusters

Clusters with mature potential, expected to be core contributors to our 2025 ambition



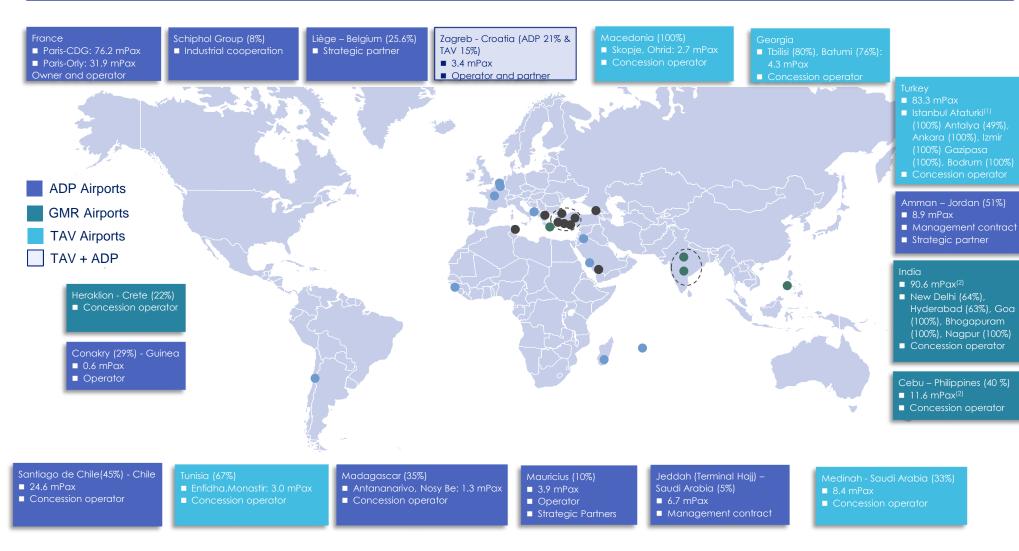
Clusters with promising potential, that could unlock the coming years



Groupe ADP continues to monitor selected clusters on an opportunistic basis (e.g., Western Europe, Africa)



BALANCED INTERNATIONAL FOOTPRINT – 2019 PASSENGER TRAFFIC





On 6 April 2019, all commercial flights of Istanbul Atatürk were transferred to the new Istanbul airport, see the press release from 8 April 2019 FY 2019: Fiscal year (1st April 2018 – 31st March 2019)

DELHI INTERNATIONAL AIRPORT LIMITED (DIAL) - INDIA

Ranked worlds number one airport in the category over 40 million passengers per annum⁽¹⁾

Carbon Neutal (ACA3)

Number of Pax: 69mPax in FY19(2)

Capacity: 66mPax (current) / 119 mPax (max)

Runway system: 3 RWY (+1 //)

Number of Airlines: 64

Number of destinations: 115

Location: 13 km from the city center

Concession term: Started in April 2006 for 30 years + 30 years

extension option (3)

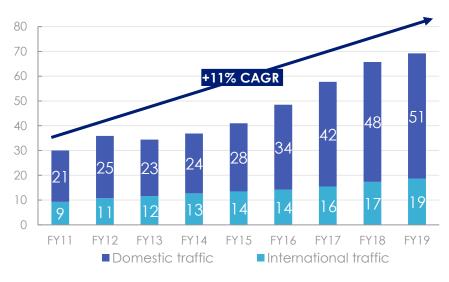
Regulation: Hybrid till, 30% cross-subsidy

Property development area: 230 acres (94ha) of which 100 acres

already developed

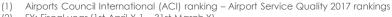


A strong traffic growth for many years(4)



Traffic figures⁽⁵⁾

	FY18 ⁽²⁾	FY19 ⁽²⁾	Var. (%)
Traffic	66mPax	69mPax	+5%



FY: Fiscal year (1st April Y-1 – 31st March Y)

Article 18.1 of the Operation, Management and Development Agreement of April 4th 2006

Source: Association of private airports operators of India figures: https://www.apaoindia.com Source: GMR Investor Presentations Q4FY19 & FY2018: https://investor.gmrgroup.in/investor-presentations

GMR HYDERABAD INTERNATIONAL AIRPORT LIMITED (GHIAL) - INDIA

Ranked worlds number one airport in the category between 5 to 15 million passengers per annum⁽¹⁾

Carbon Neutal (ACA3)

Number of Pax: 21mPax in FY19(2)

Capacity: 12mPax (current) / 80 mPax (max)

Runway system: 1 RWY (+2 //)

Number of Airlines: 26

Number of destinations: 37

Concession term: Started in March 2008 for 30 years + 30 years

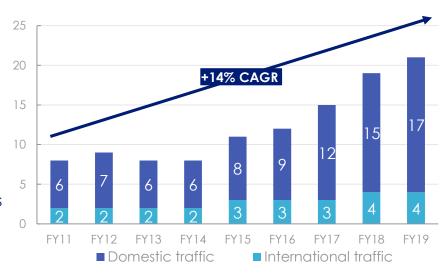
extension option(3)

Regulation: Hybrid till, 30% cross-subsidy

Property development area: 1,500 acres (607 ha)



A strong traffic growth for many years(4)



Traffic figures⁽⁵⁾

	FY18 ⁽²⁾	FY19 ⁽²⁾	Var. (%)
Traffic	18mPax	21mPax	+17%



FY: Fiscal year (1st April Y-1 - 31st March Y)

Article 13.7 of the Concession Agreement of December 20th 2004

Source: Association of private airports operators of India figures: https://www.apaoindia.com

Source: GMR Investor Presentations Q4FY19 & FY2018: https://investor.amraroup.in/investor-presentations

GMR MEGAWIDE CEBU AIRPORT CORPORATION (GMCAC) – PHILIPPINES

Awarded Asia Pacific Medium Airport of the Year 2018(1)

Number of Pax: 12mPax in FY19(2)

Capacity: 16 mPax

Runway system: 1 RWY

Number of Airlines: 24 (6 domestic – 18 foreign)

Number of destinations: 50 (30 domestic – 20 foreign)

Concession term: Started in April 2014 for 25 years

Regulation: Contracted

Property development area: 6,000 sq.m



A strong traffic growth for many years⁽³⁾⁽⁴⁾



Traffic figures⁽⁴⁾

	FY18 ⁽²⁾	FY19 ⁽²⁾	Var.
Traffic	10mPax	12mPax	+14%



Centre for Asia Pacific Aviation - 2018 CAPA Awards

Concession start in April 2014

FY: Fiscal year (1st April Y-1 – 31st March Y)

Disclaimer

This presentation does not constitute an offer of, or an invitation by or on behalf of Aéroports de Paris to subscribe or purchase financial securities within the United States or in any other country. Forward-looking disclosures are included in this press release. These forward-looking disclosures are based on data, assumptions and estimates deemed reasonable by Aéroports de Paris. They include in particular information relating to the financial situation, results and activity of Aéroports de Paris. These data, assumptions and estimates are subject to risks (such as those described within the reference document filed with the French financial markets authority on 23 April 2019 under D-19-0373 and uncertainties, many of which are out of the control of Aéroports de Paris and cannot be easily predicted. They may lead to results that are substantially different from those forecasts or suggested within these disclosures.

About Groupe ADP

Groupe ADP develops and manages airports, including Paris-Charles de Gaulle, Paris-Orly and Paris-Le Bourget. In 2019, the group handled through its brand Paris Aéroport more than 108 million passengers and 2.2 million metric tons of freight and mail at Paris-Charles de Gaulle and Paris-Orly, and more than 110 million passengers in airports abroad. Boasting an exceptional geographic location and a major catchment area, the Group is pursuing its strategy of adapting and modernizing its terminal facilities and upgrading quality of services; the group also intends to develop its retail and real estate businesses. In 2019, group revenue stood at €4,700 million and net income at €588 million.

Registered office: 1 rue de France – 93290 Tremblay en France, France, A public limited company (Société Anonyme) with share capital of €296,881,806. Registered in the Bobiany Trade and Company Register under no. 552 016 628.

Investor Relations

Audrey Arnoux

Phone: + 33 1 74 25 70 64

E-mail address: invest@adp,fr

Website: finance.groupeadp.fr

Pictures: © GMR

