

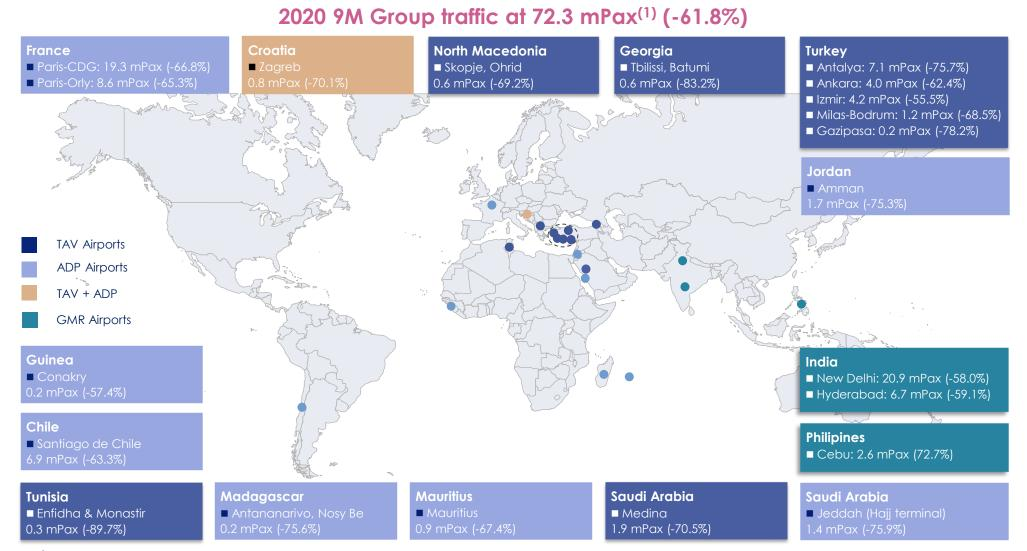
2020 9-MONTH REVENUE



23 October 2020 GROUPE ADP

2020 9M GROUP TRAFFIC IS AFFECTED BY THE COVID-19 PANDEMIC

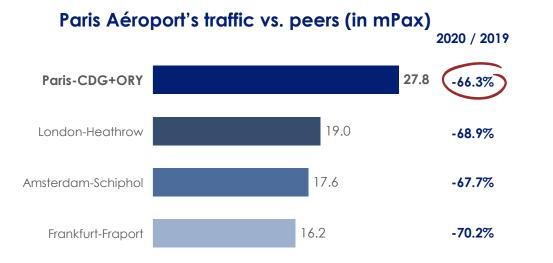




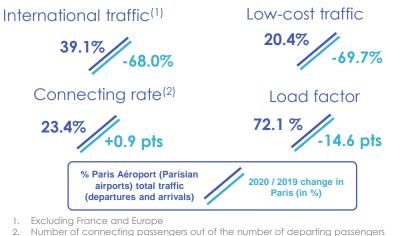
Group traffic @100%. Group traffic @100% does not take into account the traffic of Istanbul Atatürk Airport in 2019. Group traffic @100% in 2020 includes the traffic of Delhi International Airport Limited (DIAL), Hyderabad International Airport Limited (GHIAL) and Mactan-Cebu International Airport as of 1 March 2020 (on shareholdings in GMR Airports see press releases of 20 and 26 February, and 7 July 2020). For information, taking into account the traffic of Istanbul Atatürk Airport in 2019, the group's traffic @100% is down by -64.8% over the first 9 months of 2020 compared to the first 9 months of 2019. Excluding the integration of GMR Airports as of 1 March 2020, the decrease in group traffic would be -68.3% over the first 9 months of 2020 compared to the first 9 months of 2019.

GROUPE ADP





Main indicators for Paris Aéroport



Of which -78.7% for the USA and -74.2% for Canada

Of which -83.6% for China (including Taïwan and Hong Kong) and -72.2% for Japan GROUPE A

Decline in traffic at Paris Aéroport due to the CoVid-19:

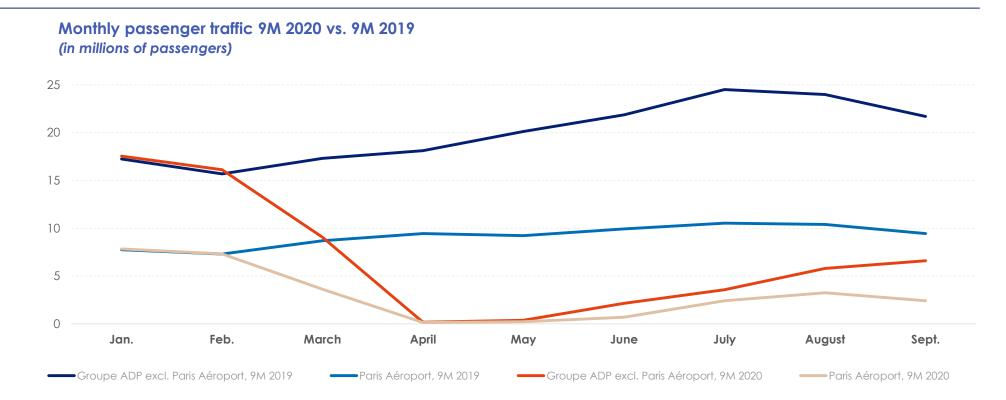
- CDG: -66.8%, at 19.3 mPax
- ORY: -65.3%, at 8.6 mPax

A flexible and agile monitoring of the infrastructures reopening:

- At Paris-Charles de Gaulle: only terminal 2E (gate K), 2F and 2AC are currently open in order to handle the entirety of commercial passenger flights
- ◆ At Paris-Orly: Orly 1 (B), Orly 3 and Orly 4 are currently open to commercial traffic

Arrivals and departures at Paris Aéroports	Share of the total traffic	Change 2020/2019
France	19.6%	-55.6%
Europe (excluding France)	41.4%	-68.4%
Other international	39 .1%	-68.0%
Africa	11.8%	-64.5%
North America	7.6%	-76.8% ⁽³⁾
Latin America	3.1%	-66.3%
Middle East	4.9%	-68.0%
Asia/Pacific	4.6%	-75.7% ⁽⁴⁾
French overseas territories	7.1%	-45.1%

A SLIGHTLY SWIFTER RECOVERY ON INTERNATIONAL PLATFORMS



Over the period from 1 January to 30 September 2020, traffic at Paris Aéroport was down by 66.3% compared with 2019, compared with 66.0% for Groupe ADP's airports other than the Parisian platforms

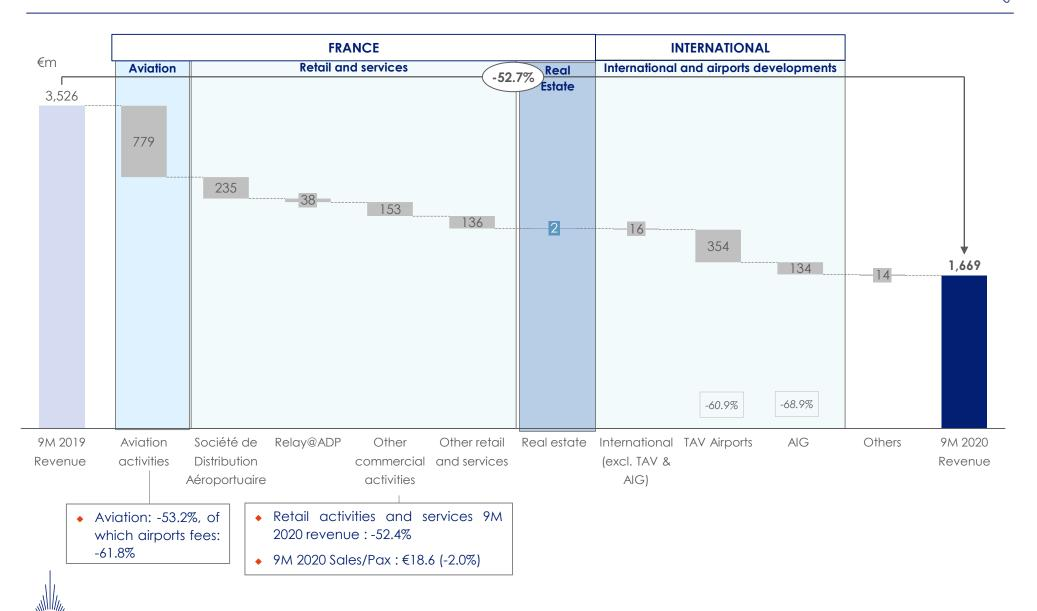
In the third quarter of 2020, Paris Aéroport handled 27% of the 2019 traffic over the same period, Groupe ADP airports other than the Parisian platforms handled 23%

In September 2020, a more dynamic pace through Groupe ADP's platform compared to Parisian platform



Paris Aéroport: Paris-Charles de Gaulle & Paris- Orly Groupe ADP excluding Paris Aéroport: airports of: Amman, Santiago de Chile, Zagreb, Antananarivo, Nosy Be, Mauritius, Conakry, Ankara, Izmir, Bodrum, Gazipaya, Antalya, Medina, Macedonia, Georgia, Tunisia, New Delhi, Hyderabad, Mactan-Cebu

9M 2020 REVENUE DOWN BY 52.7 % AT €1,669 MILLION



```
GROUPE ADP
```


00101

010110











APPENDICES

9M 2020 GROUP TRAFFIC



In mPax	Group traffic @100%	2020 / 2019 change	Stake-weighted traffic ⁽¹⁾	2020 / 2019 change ⁽²⁾
Paris Aéroport (CDG+ORY)	27.8	-66.3%	27.8 (@ 100%)	-66.3%
Zagreb	0.8	-70.1%	0.2 (@ 20.8%)	-70.1%
Jeddah-Hajj	1.4	-75.9%	0.1 (@ 5%)	-75.9%
Amman	1.7	-75.3%	1.7 (@ 100%)	-75.3%
Mauritius	0.9	-67.4%	0.1 (@ 10%)	-67.4%
Conakry	0.2	-57.4%	0.0 (@ 29%)	-57.4%
Santiago de Chile	6.9	-63.3%	3.1 (@ 45%)	-63.3%
Madagascar	0.2	-75.6%	0.1 (@ 35%)	-75.6%
New Delhi - GMR Airports	8.9	N/A	4.3 (@49%)	N/A
Hyderabad - GMR Airports	2.9	N/A	1.4 (@49%)	N/A
Cebu - GMR Airports	0.5	N/A	0.1 (@19.6%)	N/A
Antalya - TAV Airports	7.1	-75.7%	7.1 (@ 100%)	-75.7%
Ankara Esenboga - TAV Airports	4.0	-62.4%	4.0 (@ 100%)	-62.4%
Izmir - TAV Airports	4.2	-55.5%	4.2 (@ 100%)	-55.5%
Other airports - TAV Airports ⁽³⁾	5.6	-74.6%	5.6 (@ 100%)	-74.6%
TOTAL GROUP	72.3	-61.8%	59.8	-65.0%
TOTAL GROUP (incl. Atatürk)	72.3	-64.8%	59.8	-68.0%
GROUP AENA ⁽⁴⁾	64.9	-69.7%	-	-
VINCI AIRPORTS	62.7	-67.9%	48.8	-68.2 %
GROUP FRAPORT	71.7	-63.3%	45.6	-68.1%

1. Total traffic is calculated using the following method: traffic at the airports that are fully integrated is recognized at 100%, while the traffic from the other airports is accounted for pro rata to Groupe ADP's percentage holding. Traffic of all TAV Airports' airports is taken into account at 100% in accordance with TAV Airports' financial communication practices

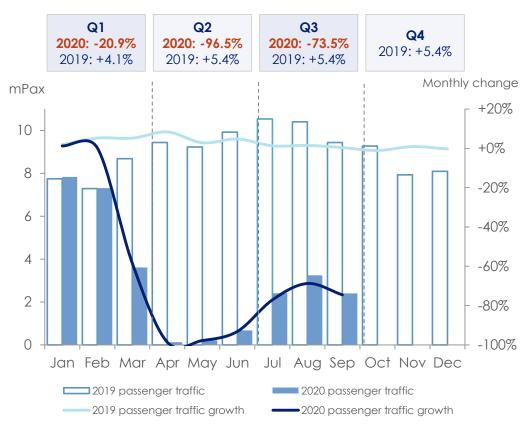
Change in 9M 2020 stake-weighted traffic compared to 9M 2019 stake-weighted traffic

Turkey (Milas-Bodrum & Gazipaşa), Croatia (Zagreb), Saudi Arabia (Medinah), Tunisia (Monastir & Enfidha), Georgia (Tbilissi & Batumi), and North Macedonia (Skopje & Ohrid)

AENA Group stated traffic only accounts for Spanish airports



MONTHLY CHANGE IN TRAFFIC

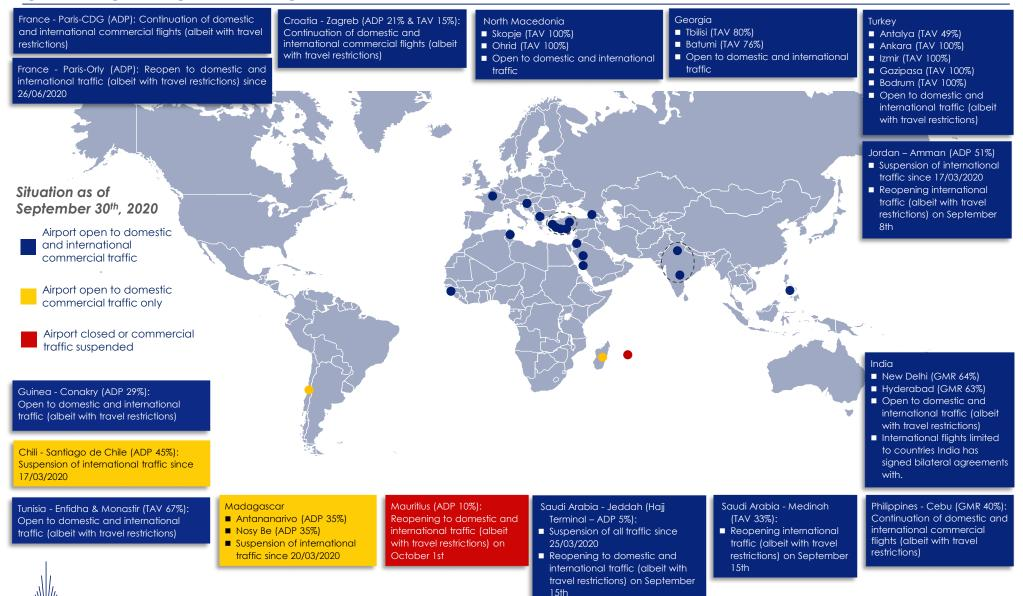




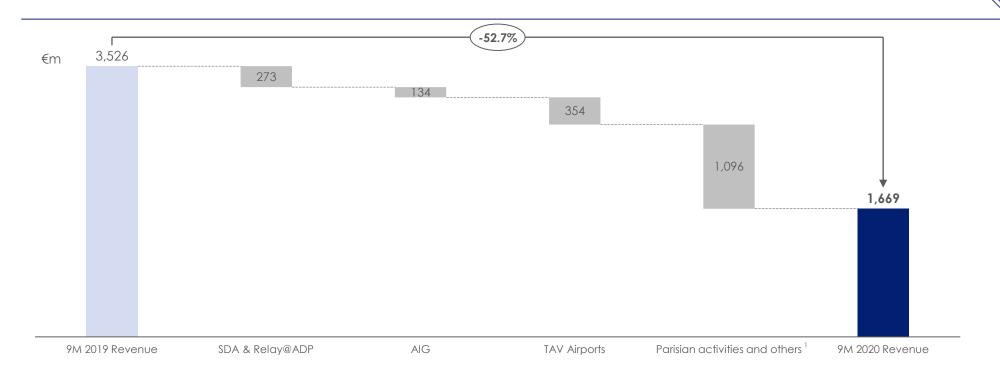
CLOSURE OF INFRASTRUCTURES FOLLOWING DECISIONS BY THE AUTHORITIES OR FOR OPERATIONAL OPTIMIZATION

GROUPE ADP





9M 2020 REVENUE DOWN BY 52.7 % AT €1,669 MILLION



- Société de Distribution Aéroportuaire and Relay@ADP: retail activities have been considerably reduced from mid-March to mid-May 2020 by the introduction of sanitary measures, the lockdown period and the restriction of authorized businesses
- AIG: decline of passengers fees due to the decline in traffic at Amman (-75.3%) and in the revenues from airside shops
- TAV Airports: impact of the decline of traffic on all the platforms (-76.1%) as well as the closure of Istanbul Atatürk Airport's in April 2019 on TAV Airports' subsidiaries (BTA, Havas, TAV OS)
- Parisian activities and others⁽¹⁾: drop in revenue mainly due to the decline of airport fees in Paris (-€547m) and other commercial activities (-€153m)

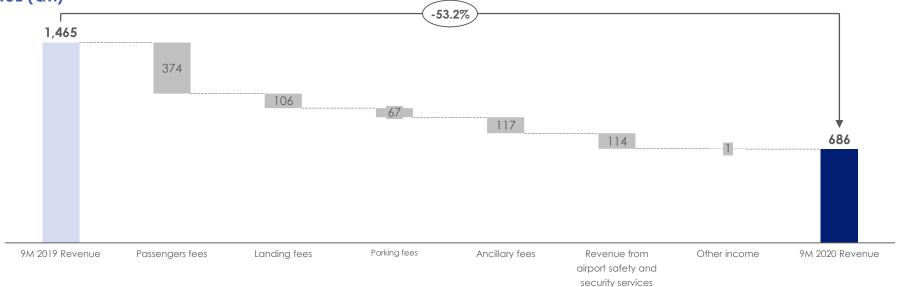
00101

010110

AVIATION 9M 2020 REVENUE



REVENUE (€M)



(in million of euros)	2020	2019	2020/2019
Revenue	686	1 465	-53.2%
Airport fees	338	885	-61.8%
Passenger fees	181	555	-67.4%
Landing fees	93	199	-53.2%
Parking fees	64	131	-51.0%
Ancillary fees	71	188	-62.1%
Revenue from airport safety and security services	253	366	-31.0%
Other income	24	26	-7.7%

Revenue: -€779 million

- Decrease in traffic: -66.3%
- The suspension of the parking fees, implemented on March 16th and renewed on July 1st for the aircrafts immobilized on the Parisian platforms because of the crisis linked to CoVid-19, will end on November 1st



RETAIL AND SERVICES 9M 2020 REVENUE



REVENUE (€M) -52.4% 1,070 235 38 153 64 22 22 509 27 9M 2019 Revenue Société de Distribution Industrial 9M 2020 Revenue

9M 2019 Revenue Sc	ociété de Distribution Aéroportuaire	Relay@ADP	P Other retail activities		Car parks and access roads
(in million of euros)			2020	2019	2020/2019
Revenue			509	1,070	-52.4%
Retail activities			253	679	-62.7%
Société de Distri	Société de Distribution Aéroportuaire			411	-57.1%
Relay@ADP	Relay@ADP			55	-68.5%
Other Shops and Bars and restaurants			28	142	-80.1%
Advertising			21	39	-47.6%
Other products			11	31	-65.6%
Car parks and ac	Car parks and access roads			128	-50.2%
Industrial services revenue			76	98	-22.3%
Rental income			88	109	-19.8%
Other income			28	56	-50.1%

Revenue: -€561 million

services revenue

• Sales/Pax at €18.6, down by 2.0%

• Impact of the decrease in products linked to the Société du Grand Paris : -€16 million

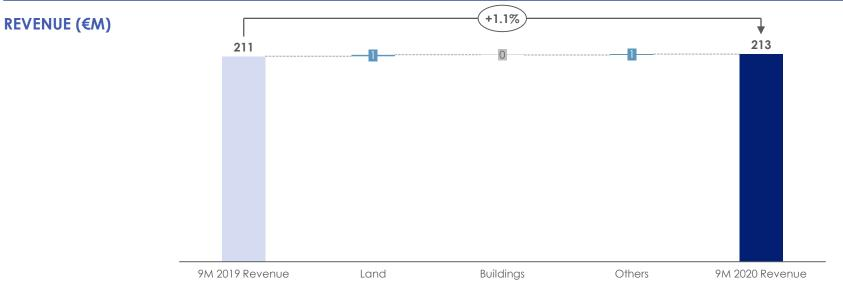
Rental income



Other income

REAL ESTATE 9M 2020 REVENUE





٠

(in millions of euros)	2020	2019	2020/2019
Revenue	213	211	1.1%
External revenue	177	175	0.8%
Land	89	88	1.6%
Buildings	51	51	-0.3%
Others	37	37	0.2%
Internal revenue	36	35	2.8%

Revenue for real estate stable, with a slight increase by +1.1%



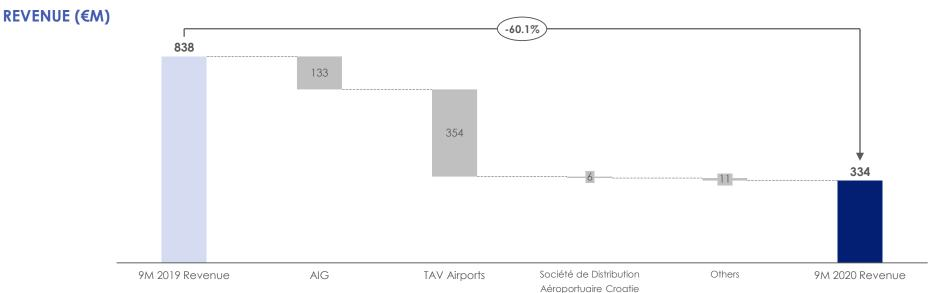
REAL ESTATE PROJECTS PIPELINE AS AT THE END OF SEPTEMBER 2020



Airport	Segment	ADP Role	Operator	Project	Opening	Floorspace (sq.m.)
CDG	Diversification	Developer	Sogafro/SDV	Offices and warehouses	2016	37,500
CDG	Aeronautical	Investor	Aerolima	Equipment maintenance centre	2016	4,300
CDG	Aeronautical	Developer	Aérostructure	Maintenance	2016	19,000
ORY	Diversification	Developer	Accor	Hotels	2016	7,700
CDG	Aeronautical	Investor	TCR	Equipment maintenance centre	2017	1,300
CDG	Diversification	Investor	Siège social	Offices	2017	17,100
CDG	Diversification	Investor	Divers	Warehouse	2017	1,000
ORY	Diversification	Developer	Vailog	Courier service	2017	17,800
ORY	Diversification	Developer	Groupe Auchan	Warehouse	2017	10,800
ORY	Diversification	Developer	Accor	Hotels	2017	7,100
ORY	Diversification	Developer	RSF	Employee residence	2017	3,700
CDG	Diversification	Investor	Divers	Dôme properties	2017	19,500
CDG	Diversification	Developer	Audi	Showroom	2018	4,600
CDG	Diversification	Developer	Holiday Inn	Hotels	2018	10,000
ORY	Diversification	Investor	Roméo	Offices and warehouses	2018	22,000
CDG	Diversification	Investor	Baïkal	Offices	2018	12,900
CDG	Diversification	Developer	Aélia	Warehouse	2018	6,000
CDG	Diversification	Developer	VW	Concession	2018	2,200
CDG	Diversification	Investor	Divers	Offices	2018	700
CDG	Diversification	Investor	Innside	Hotels	2019	11,400
CDG	Aeronautical	Developer	FEDEX	Extension	2019	48,400
CDG	Aeronautical	Investor	FEDEX	GSE Areas	2019	43,407
ORY	Diversification	Developer	Grand frais	Warehouse	2019	2,000
ORY	Diversification	Developer	Bio C bon	Warehouse	2019	12,500
CDG	Diversification	Developer	Моху	Hotels	2019	7,900
ORY	Diversification	Developer	Ibis styles	Hotels	2019	5,836
ORY	Diversification	Developer	Loxam	Misc.	2019	500
LBG	Diversification	Investor	HEKA Chenue	Preservation center	2020	24,800
lotal projects co	mmissioned at the end of	September 2020				337,143
ORY	Diversification	Investor	B2 Belaïa	Offices	2020	23,500
CDG	Aeronautical	Investor	SC4	Offices and warehouses	2020	22,900
Ongoing project	S					46,400
CDG	Diversification	Investor	RO5	Hotels	2022	13,000
CDG	Diversification	Investor	Easy hotel	Hotels	2021	4,000
CDG	Aeronautical	Investor	FEDEX	GSE Areas	2021	28,000
Ongoing project	s (delivery on ERA 4)					45,000



INTERNATIONAL AND AIRPORT DEVELOPMENT 9M 2020 REVENUE



(in millions of euros)	2020 ⁽¹⁾	2019 ⁽¹⁾ (2)	2020/2019(1)
Revenue	334	838	-60 .1%
ADP International	103	247	-58.2%
Of which AIG	60	194	-68.9%
Of which ADP Ingénierie	31	43	-26.4%
TAV Airports	227	582	-60.9%
Société de Distribution Aéroportuaire Croatie	4	9	-61.6%

Revenue: -€504 million due to:

• AIG revenue down by 68.9%, at €60 million, mainly due to the decline in traffic in Amman (-75.3%) and of revenue from airside shops (-€22 million)

 TAV Airports revenue down by 60.9%, at €227 million, mainly due to the decline in revenue from BTA, TAV OS activities and Havas attributable to the decrease of traffic caused by the CoVid-19 crisis and to the impact of the closure of Istanbul Atatürk airport in April 2019

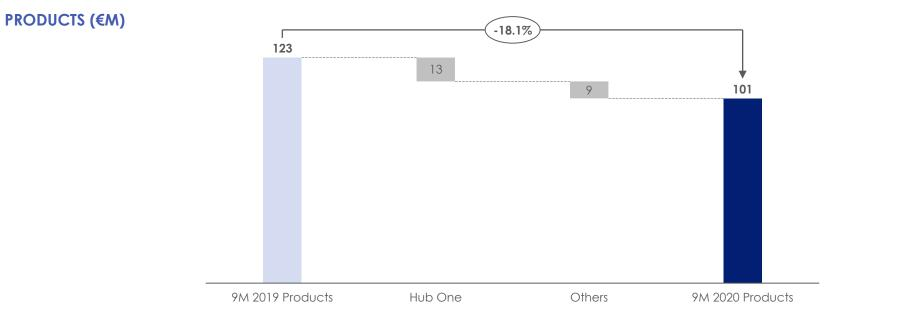
GROUPE ADP

Data takes into account the full consolidation results of MZLZ-TRGOVINA D.o.o (Société de Distribution Aéroportuaire Croatia) since April 2019



OTHER ACTIVITIES 9M 2020 REVENUE





(in millions of euros)	2020	2019	2020/2019	•
Products	101	123	-18 .1%	
Hub One	98	111	-11.8%	

Products: -€22 million notably due to the decline in products related to the CDG Express project



Disclaimer

This presentation does not constitute an offer of, or an invitation by or on behalf of Aéroports de Paris to subscribe or purchase financial securities within the United States or in any other country. Forward-looking disclosures are included in this press release. These forward-looking disclosures are based on data, assumptions and estimates deemed reasonable by Aéroports de Paris. They include in particular information relating to the financial situation, results and activity of Aéroports de Paris. These data, assumptions and estimates deemed reasonable by Aéroports and estimates are subject to risks (such as those described within the 2019 Universal Registration Document filed with the French financial markets authority on 23 March 2020 under D.20-0159 and uncertainties, many of which are out of the control of Aéroports de Paris and cannot be easily predicted. They may lead to results that are substantially different from those forecasts or suggested within these disclosures.

About Groupe ADP

Groupe ADP develops and manages airports, including Paris-Charles de Gaulle, Paris-Orly and Paris-Le Bourget. In 2019, the group handled through its brand Paris Aéroport more million. than 108 million passengers and 2.2 million metric tons of freight and mail at Paris-Charles de Gaulle and Paris-Orly, and more than 127 million passengers in airports abroad. Boasting an exceptional geographic location and a major catchment area, the Group is pursuing its strategy of adapting and modernizing its terminal facilities and upgrading quality of services; the group also intends to develop its retail and real estate businesses. In 2019, group revenue stood at €4,700 million and net income at €588 million

Registered office: 1 rue de France – 93290 Tremblay en France, France. A public limited company (Société Anonyme) with a share capital of €296 881 806 euros. Registered in the Bobigny Trade and Company Register under no. 552 016 628.

Investor Relations:

Audrey Arnoux

Phone: + 33 6 61 27 07 39

Mail: invest@adp.fr

Website: finance.groupeadp.fr

Pictures: © Aéroports de Paris – Groupe ADP

